

# **Bi-Directional Transient Voltage Suppressing Diodes**

#### **General Description**

The GG2025SG is a Bi-directional transient voltage suppressing diode device designed to protect one power line, one control line, or one low speed data line from overvoltage hazards of Electrostatic Discharge (ESD), Electrical Fast Transients (EFT), and Lightning.

The GG2025SG's typical applications are Computer Interface Protection, Microprocessor Protection, Control Signal Line Protection, etc.



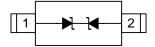
#### **Features**

- Bi-directional TVS
- Provides ESD protection to IEC61000-4-2 level 4
  - ±15kV air discharge
  - ±8kV contact discharge
- Ultra-small body with SOD-523 package
- Fast response speed <1 ns</li>
- Low clamping voltage
- Low operating voltage
- RoHS compliant

### **Applications**

- Computer Interface Protection
- Microprocessor Protection
- Control Signal Line Protection
- Serial and Parallel Port Protection
- PCB Power line Protection
- Latchup Protection

#### **Pin Configuration**





# **Absolute Maximum Ratings**

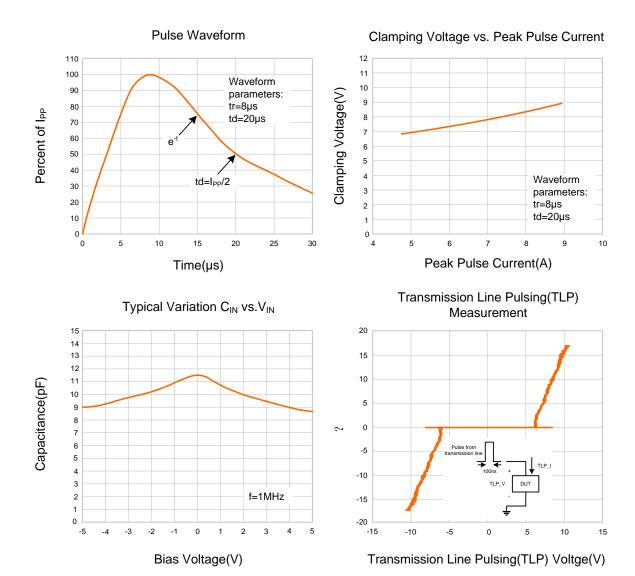
Characteristics	Symbol	Rating	Unit	
Peak Pulse Current(t <sub>P</sub> =8/20µs)	I <sub>PP</sub>	8.5	Α	
Operating Supply Voltage(pin-1,-2 to pin-3)	$V_{DC}$	6	V	
ESD per IEC61000-4-2(Air)	M	±15	10.7	
ESD per IEC61000-4-2(Contact)	V <sub>ESD-1</sub>	±8	KV	
Lead Soldering Temperature	$T_{SOL}$	260(10sec.)	°C	
Operating Temperature Range	T <sub>OP</sub>	-55 ~ +125	°C	
Storage Temperature Range	T <sub>STO</sub>	-55 ~ +150	°C	

#### Electrical Characteristics (Tamb=25°C)

Characteristics	Symbol	Conditions	Min	Тур	Max	Unit
Reverse Stand-Off Voltage	$V_{RWM}$	T=25°C			5	V
Reverse Leakage Current L <sub>Leak</sub> V <sub>RWM</sub> =5V,T=25°C				2.5	μA	
Reverse Breakdown Voltage	$V_{BV}$	I <sub>BV</sub> =1mA,T=25°C	6.1		9	V
Clamping Voltage V <sub>CL</sub> I <sub>PP</sub> =5A, t <sub>P</sub> =8/20µs, T=25°C			7	8	V	
Clamping Voltage V <sub>CL</sub> I <sub>PP</sub> =9.4A, t <sub>P</sub> =8/20µs, T=25°C		I <sub>PP</sub> =9.4A, t <sub>P</sub> =8/20μs, T=25°C		17	18.6	V
ESD Holding Voltage V <sub>hold</sub> IEC 61000-4-2 6KV, T=25°C, Contact mo		IEC 61000-4-2 6KV, T=25°C, Contact mode		10.5	-	V
Channel Input Capacitance	C <sub>N</sub>	V <sub>R</sub> =0V, f=1MHz, T=25°C		13.5	15	pF

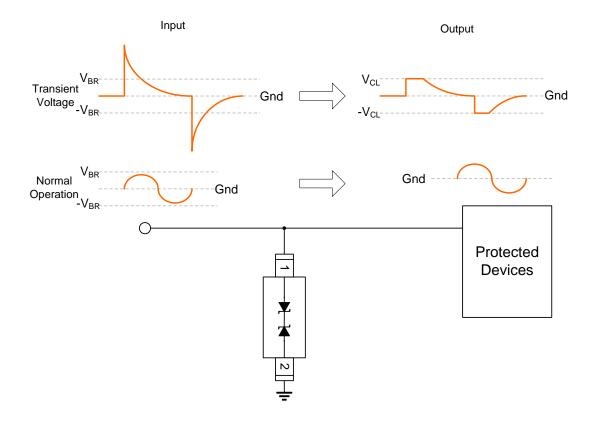


# **Typical Characteristics**





# **Typical Applications**

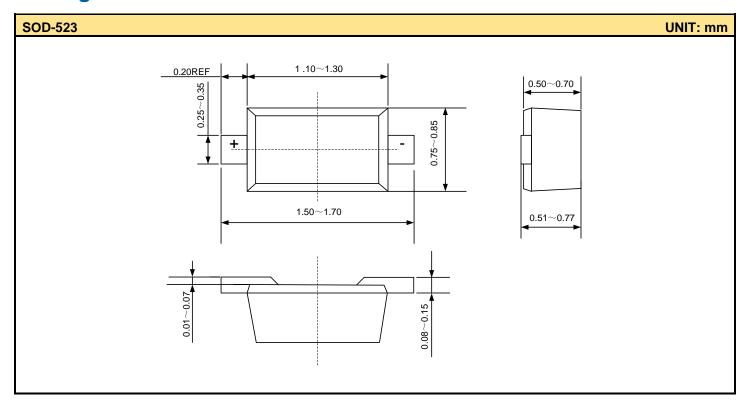




## **Ordering Information**

Part No.	Package	Marking	Material	Packing
GG2025SGTR	SOD-523	25	Halogen free	Tape&Reel

#### **Package Outline**



#### **Disclaimer:**

The information furnished in this data sheet is believed to be accurate and reliable. However, no responsibility is assumed by Golden Gate Integrated Circuits (GGIC) for its use. GGIC reserves the right to change circuitry and specifications at any time without notification to the customer.

- Golden Gate Integrated Circuits reserves the right to make changes to the information herein for the improvement of the design and performance without further notice! Customers should obtain the latest relevant information before placing orders and should verify that such information is complete and current.
- All semiconductor products malfunction or fail with some probability under special conditions. When using Golden Gate Integrated Circuits products in system design or complete machine manufacturing, it is the responsibility of the buyer to comply with the safety standards strictly and take essential measures to avoid situations in which a malfunction or failure of such Golden Gate Integrated Circuits products could cause loss of body injury or damage to property.
- Golden Gate Integrated Circuits (GGIC) Products are not designed or authorized for use as components in life support appliances, devices or systems where malfunction of a product can reasonably be expected to result in personal injury. Life support devices or systems are devices or systems that (a) are intended for surgical implant into the body or (b) support or sustain life, and whose failure to perform can be reasonably expected to result in a significant injury to the user. A Purchaser's use or sale of GGIC Products for use in life support appliances, devices, or systems is a Purchaser's own risk and Purchaser agrees to fully indemnify GGIC for any damages resulting from such use or sale.